Factors limiting the early survivorship of *Thuja* plicata on northern Vancouver Island, British Columbia

Adrian Weber, Benjamin Gilbert, J.P. (Hamish) Kimmins, and C.E. Prescott

Abstract: Western redcedar (*Thuja plicata* Donn ex D. Don), a late successional species on northern Vancouver Island, has a low seedling survival in mature hemlock (*Tsuga heterophylla* (Raf.) Sarg.) – amabilis fir (*Abies amabilis* (Dougl. ex Loud.) Dougl. ex J. Forbes) (HA) stands. Shade, moss competition, and substrate were tested as causes of low cedar establishment. Cedar seeds were sown on reference and local soils isolated from surrounding soil, on nonisolated local soil, and on forest floor with moss removed. Western hemlock, amabilis fir, and cedar seeded on forest floor acted as controls. Treatments were implemented in the HA interior and the HA–clearcut edge, with soil treatments also implemented in clearcuts. Germinants and very young seedlings of cedar have a low leaf area of needle-like primary foliage. Cedar development of secondary foliage (the scale foliage normally associated with this species) was correlated with greater vigour and growth. Secondary foliage developed in the rankings forest edge and clearcut > forest interior, and reference isolated soil > local isolated soil > nonisolated local soil. Seedling survival rankings were edge > interior, and amabilis fir > hemlock > cedar on soil and with moss removed > cedar on forest floor. Cedar and amabilis fir showed a smaller growth response to light than hemlock. The results indicate that cedar, normally considered a late successional species, needs disturbance for early seedling establishment and survival and thus has some characteristics of an early seral species.

Résumé : Les semis de thuya (Thuja plicata Donn ex D. Don), une espèce de fin de succession dans le Nord de l'île de Vancouver, ont un faible taux de survie dans les peuplements murs de pruche (Tsuga heterophylla (Raf.) Sarg.) et de sapin gracieux (Abies amabilis (Dougl. ex Loud.) Dougl. ex J. Forbes) (PS). L'ombrage, la compétition de la mousse et le type de substrat ont été testés comme causes de la difficulté d'implantation du thuya. Des graines de thuya ont été semées dans un sol de référence, des sols locaux isolés, des sols locaux non isolés et sur le sol forestier après enlèvement de la mousse. La pruche de l'Ouest, le sapin gracieux et le thuya semés à même le sol forestier ont servi de témoins. Les traitements ont été implantés à l'intérieur des PS et à la limite entre des PS et une coupe totale; les traitements impliquant le sol ont également été implantés dans des coupes totales. Les graines ayant germé ainsi que les très jeunes semis de thuya ont une faible surface de feuillage juvénile aciculaire. Le développement du feuillage adulte du thuya (le feuillage squamiforme normalement associé à cette espèce) est corrélé à une vigueur et une croissance plus forte. Les différentes situations testées ont influencé le développement du feuillage adulte dans l'ordre suivant : lisière forestière et coupe à blanc > intérieur forestier et sol isolé de référence > sol local isolé > sol local non isolé et la survie des semis dans l'ordre suivant : lisière > intérieur et sapin gracieux > pruche > thuya sur le sol et mousse enlevée > cèdre à même le sol forestier. Le thuya et le sapin gracieux ont montré une réponse de croissance moins forte à la lumière que la pruche. Les résultats indiquent que le thuya, normalement considéré comme une espèce de fin de succession, nécessite une perturbation pour l'établissement précoce et la survie de ses semis et que ce dernier possède quelques caractères d'une espèce de début de succession.

[Traduit par la Rédaction]

Introduction

Interspecific differences in shade tolerance are widely believed to drive forest successional dynamics (Spurr and

Received 14 December 2001. Accepted 3 December 2002. Published on the NRC Research Press Web site at http://cjfr.nrc.ca on 11 April 2003.

A. Weber,¹ J.P. (Hamish) Kimmins, and C.E. Prescott. Department of Forest Sciences, The University of British Columbia, Vancouver, BC V6T 1Z4, Canada.
B. Gilbert.² Department of Biology, McGill University, 1205 Dr. Penfield Avenue, Montréal, QC H3A 1B1, Canada.

¹Deceased. ²Corresponding author (e-mail: benjamin_gilbert@hotmail.com). Barnes 1980; Shugart 1984; Kobe et al. 1995; Walters and Reich 1996). Light gradient partitioning theory, which suggests that species have specific ranges of light within which they outgrow and outsurvive others, is often cited as the mechanism for species replacement in succession (Latham 1992; Kobe et al. 1995; Kobe 1999; Messier et al. 1999). More detailed studies have attempted to relate the relative shade tolerance of species to varied habitats, both in the field (Carter and Klinka 1992; Wright et al. 1998*a*) and in greenhouse studies, often with controlled nutrient levels (Latham 1992; Walters and Reich 1997; Finzi and Canham 2000). While much research has attempted to determine physiological variables that dictate a species' shade tolerance (e.g., Niinemets 1997; Khan et al. 2000), very little attention has been paid to the diverse factors in ecosystems that may determine a species' ability to survive, such as the interactive effects of canopy cover with predation, substrate, and root competition (but see Wright et al. 1998*b*; Coomes and Grubb 2000).

The western hemlock (*Tsuga heterophylla* (Raf.) Sarg.) – amabilis fir (*Abies amabilis* (Dougl. ex Loud.) Dougl. ex J. Forbes) (HA) forest type is common on mesic sites on northern Vancouver Island. Most recent HA stands were initiated by large windstorms in the early 1900s, with the most damaging one blowing down approximately 16 000 ha in 1906. It is expected that in the absence of large-scale disturbance, western redcedar (*Thuja plicata* Donn ex D. Don) will establish in the HA understory, eventually creating a cedar-dominated ecosystem (Lewis, cited in Prescott and Weetman 1994).

Cedar has two distinct foliage morphologies at a young age. Primary needle leaves, with a low surface area, are formed almost immediately after cotyledon emergence, and these tend to grow only on the leader. Secondary foliage is produced after primary foliage and has the scale-like form characteristic of cedar. Previous sampling revealed that cedar seeds and germinants are fairly common in mature HA stands, but very few cedar seedlings survive to a secondary foliage stage (B. Gilbert, unpublished data). In contrast, hemlock seedlings and saplings are common (Keenan 1993), suggesting that these stands are beginning to undergo understory reinitiation of the existing species rather than cedar (sensu Oliver and Larson 1996). These observations are inconsistent with the literature on cedar, which consistently ranks cedar as one of the most shade-tolerant tree species in coastal British Columbia (Carter and Klinka 1992; Kobe and Coates 1997; Khan et al. 2000). Our study was designed to explore why cedar is not establishing in this habitat.

We tested several hypotheses concerning the factors limiting cedar establishment in HA stands: (*i*) cedar is light limited in the HA, (*ii*) factors specific to the HA humus or soil substrate are limiting cedar establishment, and (*iii*) competition from the moss layer is limiting cedar establishment.

Materials and methods

Study area

The nine sites used in this study were randomly selected from HA stands bordering recent clearcuts. HA sites are classified as poor to medium in nutrient regime and fresh to moist in moisture regime (T. Lewis, unpublished data, using the system of Pojar et al. 1987). Slope was minimal on all sites (<10%), and aspect was not controlled. All sites were within the Port McNeill forest area of Tree Farm License 6 on northern Vancouver Island and within the Coastal Western Hemlock very moist subzone and variant 1 (Krajina 1965, modified by Pojar et al. 1987). Meteorological data from the Port Hardy airport (approximately 15 km from the study area) had a mean annual precipitation of 1700 mm, with most of this occurring in the winter months (from Keenan et al. 1993). Mean daily temperatures range from 2.4°C in January to 13.8°C in August. Mean hours of sunshine vary from 1.5 h/day in December to 6.4 h/day in July due to summer fog and frontal clouds in the winter. Soils are typically Humo-Ferric Podzols with 0.1- to 1-m-deep mor humus overlying surficial unconsolidated morainal and fluvial outwash material (Lewis 1982). The interior of the HA stands had mounds 30–100 cm high and 2–6 m apart. The mounds likely resulted from windthrow events and result in variable depths of forest floor over mineral soil. Much of the forest floor is woody material in various stages of decay (Keenan et al. 1993).

The forest interior contained a sparse (0-3% cover) understory of salal (*Gaultheria shallon* (Pursh), deer fern (*Blechnum spicant* ((L.) Roth)), blueberry (*Vaccinium ovalifolium* (Sm.)), and salmonberry (*Rubus spectabilis* (Pursh)) (nomenclature from Qian and Klinka 1998). The forest edge had a more vigorous herb and shrub layer (0-15% cover), with the same species plus occasional fireweed (*Epilobium angustifolium* (L.)). Both the interior and edge had a consistent cover (70–100%) of mosses, mainly *Hylocomium splendens* (Hedw.) and *Rhytidiadelphus loreus* (Hedw.) with lesser amounts of *Plagiothecium undulatum* (Hedw.). Clearcuts had almost no moss cover but 50–80% cover of herbs, shrubs, and young (7- to 12-year-old) trees. The main plant species in the clearcuts were fireweed, salal, and salmonberry.

Experimental design

Two experiments were conducted between May 1997 and June 2000. The first examined the effects of substrate, nutrients, and root competition on cedar development in the HA forest interior, at the forest edge, and in a clearcut. The second examined the effects of substrate and immediate aboveground vegetation on cedar development in the HA stand interior and edge and also contrasted cedar, hemlock, and amabilis fir development on undisturbed forest floor.

Experiment 1

The primary hypothesis for the first experiment was that light and a factor related to the substrate (either mineral soil, forest floor, or root interactions) were working singly or in conjunction to limit cedar survival and development of secondary foliage. Cedar survival and development of secondary foliage were monitored under the following conditions: (*i*) undisturbed forest floor, (*ii*) exposed local mineral soil (area with the forest floor scraped off), (*iii*) isolated local mineral soil (mineral soil from within the forest and isolated from the surrounding soil by a plastic barrier), (*iv*) isolated reference soil (a sandy soil taken from a riverside location, fertilized with ammonium nitrate pellets and isolated from the surrounding soil by a plastic barrier).

Each treatment was applied at each of three locations: stand interior (50 m in from the clearcut edge), stand edge (under the drip-line of the outermost trees), and clearcut (50 m from the stand edge). The experiment was laid out in a blocked, incomplete split-plot design with a total of four sites that acted as blocks, the locations acting as main treatments, and substrate treatments acting as split treatments. All future mention of "location" refers to the location within the HA stand (interior, edge, or clearcut) and "treatment" refers to manipulation of substrate, fertilizer, etc., within a location. "Experimental unit" refers to an individual treatment within a location. To test mineral soil as it occurs in the HA, randomization of the exposed mineral soil treatment was limited to areas where it was naturally close to the surface of the forest floor (i.e., on the top or side of mounds). Our decision to use existing microsites in the forest violates standard randomization practices for experimental design, but we feel that it is justified in that it represents a random sample of the mineral soil microsites that exist.

All substrates that were isolated from the surrounding soil (isolated local mineral soil, clearcut soil, and reference soil) were placed into holes approximately 30 cm in diameter, with a plastic barrier around the circumference extending to about 30 cm depth. Slow-release ammonium nitrate pellets were applied to the surface of the reference soil treatment, and nitrogen addition was believed to occur over much of the 2-year period of sampling, as small remnants of the pellets were observed during the final measurements. Although the level of fertilization was not quantified, the inference that we drew from the treatment is simply for a nitrogen-rich "reference soil".

All locations had at least one replicate of all treatments, and some experimental units were replicated several times within locations to compensate for the high mortality that was expected. Experimental units were positioned on relatively flat, homogenous microsites that were large enough (approximately 2×3 m) to house all substrate treatments. No discrimination was made between microtopographic features, except that wood was avoided as were nonmesic patches (creek beds, etc.). Each experimental unit was seeded with 30 cedar seeds between April 30 and May 3, 1997. Seeds were obtained from the British Columbia Ministry of Forests Tree Seed Centre in Surrey, B.C. Seedling survival and development of secondary foliage were recorded every 1–4 months until September 1998.

Experiment 2

The second experiment was designed to test the effects of light, moss competition, and substrate on cedar survival and development and to test the relative abilities of cedar, hemlock, and amabilis fir to survive and develop on the forest floor. The substrate and species treatments were as follows: (*i*) cedar on undisturbed forest floor, (*ii*) cedar with moss removed (forest floor with mosses, small herbs, and seedlings cut away), (*iii*) cedar on exposed mineral soil (plots with the forest floor scraped off), (*iv*) hemlock on undisturbed forest floor, and (*v*) amabilis fir on undisturbed forest floor.

This experiment was a blocked split-plot design with within-site replicates. There were 10 replicates of each treatment at each of two locations: the forest interior (50 m from the stand edge) and the forest edge, with replicates established within each location in conditions similar to those of experiment 1. Experimental units were seeded between September 3 and 6, 1997, with 30 cedar, hemlock, or amabilis fir seeds. Hemlock and amabilis fir seeds were stratified prior to sowing. Survival, development of mature leaves (cedar only), vigour (cedar only), height, and length of longest leaf or branch of each seedling were recorded every 1–4 months until May 29, 2000.

Measurements

There is no single measure that accurately represents shade tolerance of a species. Growth on its own is not necessarily a good predictor of shade tolerance, as various studies have shown that shade-tolerant species may grow more in the shade (Kobe et al. 1995; Walters and Reich 1996), less in the shade (Walters et al. 1993; Reich et al. 1998), or approximately the same in the shade as shade-intolerant species (Lee et al. 1996; Coates 2000). However, growth is considered a good indicator of survival within a species (Carter and Klinka 1992; Kobe et al. 1995; Walters and Reich 2000). We have used growth in combination with survival to assess shade tolerance for all species (Kobe 1999) and have included a measure of vigour to provide a more complete picture of cedar's performance within each treatment.

Percent germination and survival from seed could not be determined, as some seeds germinated outside of their original experimental units in both experiments. As a result, survival data are based on ratios of the final number of seedlings observed to the initial number that germinated within an experimental unit. Likewise, development of secondary foliage was measured as the ratio of the final number of cedar seedlings with secondary foliage to the initial number that germinated.

The vigour of cedar germinants was measured in experiment 2. Many cedar seedlings showed a characteristic colour change before dying, turning from a dark green to a rusty red colour. On this basis, we ranked all live seedlings using the following scale: vigour score = Σ (colour score × % of leaf area that was each colour), with red having a colour score of 0, pale green a colour score of 0.5, and green a colour score of 1. Thus, all living cedar plants in the treatment units were assigned a score between 0 and 100. All colour scores were assigned by one person.

Height and lateral growth (millimetres) were measured in experiment 2. Height was defined as the length of the stem from the root collar to the tip of the leader. Lateral growth was defined as the length of the longest branch (or leaf) on each plant.

Light was measured in both experiments on overcast days between May 11 and June 6, 2000, using the instantaneous, one-point technique described by Parent and Messier (1996). Point estimates provide accurate estimates for total seasonal photosynthetic photon flux density (PPFD) in forest interiors (Parent and Messier 1996; Messier and Parent 1997; Comeau et al. 1998). Two calibrated Decagon sunfleck ceptometers were used to simultaneously measure the PPFD at the height of the seedlings within experimental units and in the open, with two measurements taken at 90° to each other over each experimental unit. Percent PPFD at each experimental unit was then recorded as (average PPFD at the experimental unit/PPFD in the open) × 100.

Statistical analyses

Both experiments were analysed using a blocked, splitplot ANOVA using SAS version 6.1 (SAS Institute Inc. 1996), with locations and treatments considered fixed. The block by location interaction term was used to test the effect of the location and block (Hicks 1993). Within-site replicates were averaged. The residual variance was used to test the effect of treatments and the treatment by location interaction. Survival data were transformed as needed using an arcsine transformation to meet assumptions of normality and homogeneity of variance (Neter et al. 1996). All means are presented in their original units.

Post hoc comparisons were performed using Tukey's multiple comparison procedure ($\alpha = 0.05$) when the number of observations was equal in all treatments. Otherwise, post hoc comparisons were made using the least square mean, in which case Bonferroni's adjustment was used so that the adjusted $\alpha = 0.05$ /number of comparisons (Neter et al. 1996).

Height growth in experiment 2 was analysed with one outlier removed to meet model assumptions. Removal of the outlier lowered the mean value for hemlock seedlings on the edge, but this difference did not change the statistical significance of the results. Means for height data were compared within treatments between the edge and interior to test the location by treatment interaction.

Vigour, height, and lateral growth were compared between cedar seedlings that had developed secondary foliage and all other cedar seedlings on the forest edge, as only edge seedlings developed secondary foliage. Mean values were calculated for each on a per site basis, and a paired t test was used to test the hypothesis that those with secondary foliage had greater growth and vigour than the others. Each site comparison acted as a paired observation.

Results

Variables measured in both experiments were compared to test for differences caused by year to year variation in growing conditions. Mean survival and development of secondary leaves showed no significant difference in similar treatments between experiments 1 and 2 (analysis not shown), indicating no significant annual variation in cedar survival during the 3 years of our study.

Experiment 1

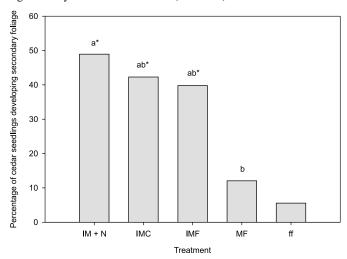
PPFD was measured at the top of the seedlings and therefore represents light available to the uppermost leaves of seedlings. PPFD varied from 3.7 to 32% full sunlight in the interior and edge locations, respectively, and increased to 77.6% in the clearcut.

Substrate treatments had no significant effect on survival in experiment 1 (p > 0.05), but location did (p = 0.003). Cedar survival was significantly lower in the interior (9.3%) than in the edge (54.3%) and the clearcut (59.5%).

No seedlings developed secondary foliage in the interior, and the difference between the edge and clearcut in developing secondary leaves was not significant (p > 0.05). However, there was a significant (p = 0.03) difference among substrate treatments (Fig. 1). In the reference soil, a significantly greater percentage of plants developed secondary leaves than in the exposed mineral soil (48.9 and 12.1%, respectively). Secondary foliage development in the isolated clearcut soil and the isolated mineral soil from the forest interior was not significantly different from that in any of the other treatments. Comparisons with the forest floor treatment could not be made due to the unbalanced design of the experiment.

Overall, development of mature foliage in cedar declined in the order clearcut and edge > interior, and reference isolated soil > isolated mineral soil > exposed mineral soil > forest floor. Thus, cedar seedling development was greatest

Fig. 1. Mean percentage of western redcedar seedlings developing secondary foliage at the edge and clearcut. Soil type: M, mineral soil; ff, forest floor; N, nitrogen added; place of soil origin: C, clearcut; F; forest. Treatments with the same letter are not significantly different ($\alpha = 0.05$). The forest floor treatment could not be compared with other treatments due to the unbalanced experimental design. An asterisk indicates that values are significantly different from zero ($\alpha = 0.05$).



on the isolated mineral soils in the edge and clear-cut locations.

Experiment 2

The transition from the forest interior to edge in experiment 2 was accompanied by an increase in PPFD from 3.5 to 37.2%. Only seedlings at the edge locations developed secondary foliage, but this difference in secondary foliage development was not statistically significant. Seedlings with secondary foliage had significantly greater vigour scores and greater height and lateral growth than those without (Table 1). Development of secondary foliage is likely a good indicator of future survival of cedar seedlings, as it is correlated with increased vigour, height growth, and lateral growth.

There was a significant effect of both location (p = 0.01) and treatment (p = 0.0001) on survival of seedlings. Survival at the edge was 23.5% greater than in the interior (Fig. 2). Cedar survival on the forest floor was significantly lower than that of hemlock and amabilis fir in both locations. Survival rankings for all seedlings were edge > interior, and amabilis fir (forest floor) > hemlock (forest floor) > cedar (mineral soil and moss removed) > cedar (forest floor).

Vigour of cedar seedlings was significantly (p = 0.0003) greater in the forest interior than at the edge, with mean scores of 59 and 18, respectively. The greater vigour in the interior appears to contradict the survival results presented above.

There was a significant (p = 0.009) location by treatment interaction in height measurements (Fig. 3). There were no significant differences in cedar height growth between interior and edge locations; mean height growth was 23 mm in all treatments. Amabilis fir had greater average growth (38 mm) than cedar, but there was no significant growth difference between interior and edge locations. Hemlock height growth was significantly greater at the edge (35 mm) than in

Table 1. Differences in vigour, lateral growth, and height growth between western redcedar seedlings with and without secondary foliage.

Variable	Mean of seedlings with secondary foliage	Mean of seedlings without secondary foliage
Vigour	63.7*	21.7
Lateral growth (mm)	15*	5
Height (mm)	38*	23

*Mean difference greater than zero at $\alpha = 0.05$.

Fig. 2. Percentage of seedlings surviving in the forest interior and edge locations. Substrate: ff, undisturbed forest floor; veg, minor vegetation removed; min, exposed mineral soil. Mean values for treatments with the same letter are not significantly different ($\alpha = 0.05$). Interior and edge treatments are significantly different for all treatments (p = 0.01).

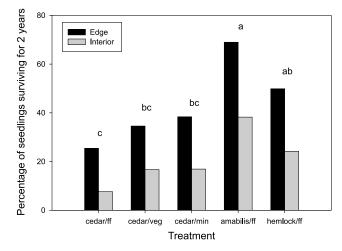
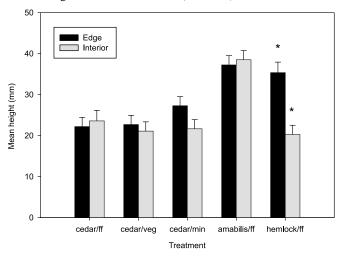


Fig. 3. Mean heights (and SEM) of species in each treatment at the edge and interior locations. Substrate: ff, undisturbed forest floor; veg, minor vegetation removed; min, exposed mineral soil. An asterisk indicates a significant difference between edge and interior heights within a treatment ($\alpha = 0.05$).



the interior (20 mm). The greater change in hemlock growth in the edge conditions indicates that it is more responsive to light than cedar and amabilis fir.

Lateral growth differed significantly between species (p = 0.0001), but there was no difference within any of the species. Only within-species differences in growth provide a good indication of likelihood of survival; therefore, treatment means are not illustrated.

Discussion

Stand position effects

Results from both experiments show a strong effect of light on cedar establishment across all treatments. Lower survival in the forest interior could be due to greater amounts of inhibitory leaf exudates (Whittaker 1970), higher levels of pathogen infection (Augspurger 1984), or low carbon fixation resulting from low light levels (Kobe 1997). The increase in survival with decreased forest overstory is consistent with other field studies on cedar (Wang et al. 1994; Feller and Klinka 1998). However, cedar is considered to be more shade tolerant than hemlock (Carter and Klinka 1992; Kobe and Coates 1997; Khan et al. 2000), and its lower survival than hemlock in the understory is surprising. Light is clearly cedar's most limiting factor in the HA, as shown by the large increase in survival and secondary foliage development in the edge and clear-cut locations, but the vigour and growth results suggest that light does not fully explain cedar's lack of establishment in the HA. The lack of difference in development of secondary foliage between the forest edge and clear-cut locations indicates that cedar's ability to develop secondary leaves in 2 years is not light limited beyond 32% PPFD.

Cedar's lower vigour on the edge appears to contradict survival results. However, the scale for the vigour scoring was based on colour, with lower scores recorded for plants that were predominantly red and pale green. Weger et al. (1993) showed that cedar turns a red colour when under cold stress because of an increase in rhodoxanthin levels. This increase in rhodoxanthin is correlated with a decrease in chlorophyll content and is believed to aid in photoinhibition, thus protecting the plant's photosynthetic apparatus (Weger et al. 1993). Ida (1981) found that several members of the Taxodiaceae showed similar responses to cold and water stress but that colour changes did not occur in shaded leaves. It is likely that cedar would accumulate rhodoxanthin as a response to any stress that would impact the photosynthetic apparatus (R. Guy, The University of British Columbia, personal communication). Cedar seedlings in the HA slowly turned a rusty red colour, with only the new growth emerging green. It appears that greater discolouration in the edge indicates higher exposure to light, not a lower probability of survival. However, the low vigour scores in both locations indicate that cedar in the HA are continually stressed at the edge and in the interior.

Unlike cedar and amabilis fir, hemlock height growth significantly increased from the interior to the edge. Increased growth within a species is considered a good estimator of future survival (Carter and Klinka 1992; Kobe et al. 1995; Walters and Reich 2000). The lack of response in amabilis fir growth is consistent with Klinka et al. (1992) finding that amabilis fir had a fairly flat growth curve at the light levels included in our study. Coates and Burton (1999) reported that cedar showed a larger growth response than hemlock to increasing light at low light levels (<20%). A large height growth response to increasing light at low light levels was also reported for cedar by Carter and Klinka (1992), Wang et al. (1994), and Khan et al. (2000). The differences between our study and previous studies indicate that light is not the only limiting factor in cedar height growth in HA forests. The greater survival of hemlock on the forest floor of both the interior and the edge and its greater response in height growth to stand edge conditions appear to make it a superior competitor relative to cedar in both conditions. This superior competitive ability of hemlock relative to cedar across the range of locations that we examined is contrary to what much of the ecological literature on coexisting species suggests; plants that take advantage of high-resource situations by growing quickly tend to die in low-resource situations (e.g., Tilman 1988).

Soil substrate effects

Soil substrate had a significant effect on cedar survival, with cedar responding positively to increased disturbance. The increase in cedar survival in both exposed mineral soil and moss-removed treatments may be due to a decrease in aboveground vegetation, allowing for higher access to light, or to the resulting change in belowground resource availability (for water and (or) nutrients). Although several studies have shown the inhibitory effects of phenolics from the forest floor on plants (Whittaker 1970; Perry and Choquette 1987), the similar response of cedar to mineral soil and moss removal treatments suggests that the effects of phenolics and other attributes of the HA forest floor, such as pH, do not play an important role in cedar survival. The survival of hemlock and amabilis fir on mineral soil and on the forest floor with moss removed was not tested, but Wright et al. (1998b) have shown that hemlock has a higher survival rate on forest floor with the moss layer removed.

Cedar development of secondary foliage was likewise greatest in the most disturbed treatments: soils isolated from the surrounding soil. The reference soil, which showed higher levels of secondary foliage development than the exposed mineral soil, was mixed and isolated from surrounding roots. Soils disturbed to this degree often show higher levels of nutrient availability in experimental conditions (Johnson et al. 1995) and in nature (Vitousek and Melilo 1979; Vitousek et al. 1979; Silver and Vogt 1993; Feller and Kimmins 1984). Adams and Mahoney (1991) demonstrated a greater growth response of cedar to aboveground competition removal than to simply tying back competing herbs, presumably because of resulting changes in belowground dynamics. Studies on other plant species have shown root isolation and fertilization to increase height growth and leaf width (Cook and Ratcliff 1984; Callaway et al. 1991), and fertilization trials conducted with cedar have likewise resulted in increased height growth (Prescott and Brown 1998). The lack of difference between the isolated soil treatments (reference, forest mineral soil, and clearcut mineral soil) in our study indicates that soil disturbance and (or) root isolation are more important to cedar establishment than soil type. Additional factors related to the soil disturbance, such as nutrient availability and formation of mycorrhizal associations, may be important to cedar shade tolerance and warrant further study (Kough et al. 1985; Gehring and Whitham 1992; Latham 1992).

Although disturbed substrate is important to the establishment of cedar, it is secondary to high light levels. Secondary cedar foliage only developed at the forest edge and in the clearcut; a combination of high light and soil isolation is needed to produce high levels of cedar establishment in HA stands.

Size effects

Initial survival rates of seedlings may be related to seed size, although Hewitt (1998) showed that long-term shade tolerance and seed size are not related for North American conifers. A study by Walters and Reich (2000) showed that all species studied with a seed mass less than 3.2 mg showed mortality due to low light (0.5–7%) within 40 days of germination. At larger seed sizes (17–44.6 mg), trends were less clear, with variable mortality occurring within 80 days of germination. Cedar, hemlock, and amabilis fir have seed masses of 1.4, 2.4, and 40 mg, respectively. The findings of Walters and Reich (2000) suggest that seed size difference does not adequately explain the difference in cedar and hemlock survival over the time frame of our measurements, although it may be one factor contributing to high amabilis fir survival.

The comparison of seedlings with secondary foliage with those without demonstrates that the former had greater lateral growth, as was expected, but also greater vigour and height growth. This does not indicate whether the development of secondary foliage produces this advantage or if those seedlings that are performing better are simply more likely to develop secondary foliage. Development of secondary foliage does not guarantee future survival, but these findings suggest that it is a good indicator of the relative likelihood of cedar survival. Previous studies that have shown cedar to be more shade tolerant than hemlock have used cedar seedlings or saplings with secondary foliage (Carter and Klinka 1992; Kobe and Coates 1997; Khan et al. 2000), suggesting that survival rankings may change if cedar attains a certain size. A strong decline in mortality has been documented to occur with an increase in tree size (Clark and Clark 1992; Kobe 1999), supporting the hypothesis that shade tolerance of cedar increases as it ages. However, Givnish (1988) has modeled a negative relationship between tree size and shade tolerance based on energy allocation patterns and photosynthetic rate, which implies that the relationship between seedling size and shade tolerance is not well understood. The possibility that cedar's shade tolerance ranking relative to other species changes with seedling size merits further study.

Conclusion

It is impossible to make accurate predictions for cedar establishment in the long-term given that the conditions tested do not accurately represent the range of conditions existing an important mechanism of self-replacement in mature cedar

860

stands. The hypothesis that cedar needs disturbances to establish and survive appears to contradict much of the literature stating that it is a shade-tolerant species. It is possible that cedar's ability to survive in shade is more strongly related to its size than for other species studied, such as hemlock. In this case, initial growth would play a large role in long-term establishment of the species on a site. This theory is supported by other studies that have found fire disturbances to best explain the cedar establishment trends observed in coastal forests of southern British Columbia (Daniels et al. 1995; Feller and Klinka 1998). Alternately, the low vigour in the seedlings studied may indicate that conditions specific to HA ecosystems are responsible for the low survival and growth rates of cedar. In this case, removal of the influence of HA species (as done with the soil isolation treatments in the edge and clearcut) would offer the greatest opportunity for cedar establishment. Both hypotheses are supported by our results, which indicate that cedar is most likely to establish on disturbed mineral soil in areas with little or no canopy influence.

Acknowledgements

We would like to acknowledge the support and help of the following people, all of whom offered valuable advice and ideas: Jennifer Bennett, Eliot McIntire, Leandra Blevins, Robin Duchesneau, Valerie LeMay, and Guillaume Therien. The suggestions and input from the Journal reviewers was also greatly appreciated. Thank you to Ben Andrew, Colin Mahoney, and Anna Kolmert for the field assistance. We are grateful for the financial assistance of the SCHIRP, Western Forest Products, and Natural Sciences and Engineering Research Council of Canada.

References

- Adams, D., and Mahoney, R. 1991. Effects of shade and competing vegetation on growth of western redcedar regeneration. West. J. Appl. For. 6: 21–22.
- Augspurger, C.K. 1984. Seedling survival of tropical tree species: interactions of dispersal distance, light-gaps, and pathogens. Ecology, 65: 1705–1712.
- Callaway, R., Nadkarni, N., and Mahall, B. 1991. Facilitation and interference of *Quercus douglasii* on understory productivity in central California. Ecology, **72**: 1484–1499.
- Carter, R.E., and Klinka, K. 1992. Variation in shade tolerance of Douglas fir, western hemlock, and western red cedar in coastal British Columbia. For. Ecol. Manage. 55: 87–105.
- Clark, D., and Clark, D. 1992. Life history diversity of canopy and emergent trees in a neotropical rain forest. Ecol. Monogr. **62**: 315–344.

- Coates, K.D. 2000. Conifer seedling response to northern temperate gaps. For. Ecol. Manage. **127**(1–3): 249–269.
- Coates, K.D., and Burton, P.J. 1999. Growth of planted tree seedlings in response to ambient light levels in northwestern interior cedar–hemlock forests of British Columbia. Can. J. For. Res. 29: 1374–1382.
- Comeau, P., Gendron, F., and Letchford, T. 1998. A comparison of several methods for estimating light under a paper birch mixedwood stand. Can. J. For. Res. 28: 1843–1850.
- Cook, S., and Ratcliff, D. 1984. A study of root and shoot competition on the growth of green panic (*Panicum maximum* var. *trichoglume*) seedlings in an existing grassland using root exclusion tubes. J. Appl. Ecol. **21**: 971–982.
- Coomes, D., and Grubb, P. 2000. Impacts of root competition in forests and woodlands: a theoretical framework and review of experiments. Ecol. Monogr. 70: 171–207.
- Daniels, L., Marshall, P., Carter, R., and Klinka, K. 1995. Age structure of *Thuja plicata* in the tree layer of old-growth stands near Vancouver, BC. Northwest Sci. 69: 175–183.
- Feller, M., and Kimmins, J.P. 1984. Effects of clearcutting and slash burning on streamwater chemistry and watershed nutrient budgets in southwestern British Columbia. Water Resour. Res. 20: 29–40.
- Feller, M., and Klinka, K. 1998. Seedfall, seed germination, and initial survival and growth of seedlings of *Thuja Plicata* in southwestern British Columbia. Northwest Sci. **72**: 157–169.
- Finzi, A., and Canham, C. 2000. Sapling growth in response to light and nitrogen availability in a southern New England forest. For. Ecol. Manage. 131: 153–165.
- Gehring, A., and Whitham, T.G. 1992. Reduced mycorrhizae on *Juniperus monosperma* with mistletoe: the influence of environmental stress and tree gender on a plant parasite and a plant–fungal mutualism. Oecologia, **89**: 298–303.
- Givnish, T.J. 1988. Adaptation to sun and shade: a whole-plant perspective. Aust. J. Plant Physiol. 15: 63–92.
- Hewitt, N. 1998. Seed size and shade-tolerance: a comparative analysis of North American temperate trees. Oecologia, **114**: 432–440.
- Hicks, C. 1993. Fundamental concepts in the design of experiments. 4th ed. Saunders College Publishing, New York.
- Ida, K. 1981. Eco-physiological studies on the response of taxoiaceous conifers to shading, with special reference to the behaviour of leaf pigments. 1. Distribution of cartenoids in green and autumnal reddish-brown leaves of gymnosperms. Bot. Mag. 94: 41–54.
- Johnson, D., Walker, R., and Ball, J. 1995. Lessons from lysimeters: soil N release from disturbance compromises controlled environment study. Ecol. Appl. 5: 395–400.
- Keenan, R. 1993. Structure and function of western red cedar and western hemlock forests on northern Vancouver Island, British Columbia. Ph.D. dissertation, Department of Forest Sciences, The University of British Columbia, Vancouver, B.C.
- Keenan, R., Prescott, C., and Kimmins, J.P. 1993. Mass and nutrient content of woody debris and forest floor in western red cedar and western hemlock forests on northern Vancouver Island. Can. J. For. Res. 23: 1052–1059.
- Khan, S., Rose, R., Haase, D., and Sabin, T. 2000. Effects of shading on morphology, chlorophyll concentration, and chlorophyll flourescence of four Pacific Northwest conifer species. New For. 19: 171–186.
- Klinka, K., Wang, W., Kayahara, G., Carter, R., and Blackwell, B. 1992. Light-growth response relationships in Pacific silver fir

(Abies amabilis) and subalpine fir (Abies lasiocarpa). Can. J. Bot. **70**: 1919–1930.

- Kobe, R. 1997. Carbohydrate allocation to storage as a basis of interspecific variation in sapling survivorship and growth. Oikos, 80: 226–233.
- Kobe, R. 1999. Light gradient partitioning among tropical tree species through differential seedling mortality and growth. Ecology, 80: 187–201.
- Kobe, R., and Coates, K.D. 1997. Models of sapling mortality as a function of growth to characterize interspecific variation in shade tolerance of eight tree species of northwestern British Columbia. Can. J. For. Res. 27: 227–236.
- Kobe, R., Pacala, S., Silander, J., and Canham, C. 1995. Juvenile tree survivorship as a component of shade tolerance. Ecol. Appl. 5: 517–532.
- Kough, J., Molina, R., and Linderman, R. 1985. Mycorrhizal responsiveness of *Thuja*, *Calocedrus*, *Sequoia*, and *Sequoiadendron* species of western North America. Can. J. For. Res. 15: 1049–1054.
- Krajina, V.J. 1965. Biogeoclimatic zones in British Columbia. Ecol. West. N. Am. 1: 1–17.
- Latham, R. 1992. Co-occuring tree species change rank in seedling performance with resources varied experimentally. Ecology, **73**: 2129–2144.
- Lee, D., Baskaran, K., Mansor, M., Mohamad, H., and Yap, S.K. 1996. Irrandiance and spectral quality affect Asian tropical rain forest tree seedling development. Ecology, **77**: 568–580.
- Lewis, T. 1982. Ecosystems of the Port McNeill block (block 4) of Tree Farm License 25. Consultant report. Western Forest Products, Vancouver, B.C.
- Messier, C., and Parent, S. 1997. Reply The effects of directbeam light on overcast-day estimates of light availability: on the accuracy of the instantaneous one-point overcast-sky conditions method to estimate mean daily %PPFD under heterogenous overstory canopy conditions. Can. J. For. Res. 27: 274–275.
- Messier, C., Doucet, R., Ruel, J.C., Claveau, Y., Kelly, C., and Lechowicz, M. 1999. Functional ecology of advance regeneration in relation to light in boreal forests. Can. J. For. Res. 29: 812–823.
- Neter, J., Kutner, M., Nachtsheim, C., and Wasserman, W. 1996. Applied linear statistical models. 4th ed. Irwin, Chicago, Ill.
- Niinemets, U. 1997. Role of foliar nitrogen in light harvesting and shade tolerance of four temperate deciduous woody species. Funct. Ecol. 11: 518–531.
- Oliver, C., and Larson, B. 1996. Forest stand dynamics. Wiley, New York.
- Parent, S., and Messier, C. 1996. A simple and efficient method to estimate microsite light availability under a forest canopy. Can. J. For. Res. 26: 151–154.
- Perry, D., and Choquette, C. 1987. Allelopathic effects on mycorrhizae. Influence on structure and dynamics of forest ecosystems. *In* Allelochemicals: role in agriculture and forestry. Vol. 17. *Edited by* G. Waller. Am. Chem. Soc. Symp. Ser. No. 330. American Chemical Society, Washington, D.C.
- Pojar, J., Klinka, K., and Meidinger, D. 1987. Biogeoclimatic classification in British Columbia. For. Ecol. Manage. 22: 119–154.
- Prescott, C.E., and Brown, S.M. 1998. Five-year growth response of western red cedar, western hemlock, and amabilis fir to chemical and organic fertilizers. Can. J. For. Res. 28: 1328–1334.

- Prescott, C., and Weetman, G. (*Editors*). 1994. Salal Cedar Hemlock Integrated Research Program: a synthesis. Faculty of Forestry, The University of British Columbia, Vancouver, B.C.
- Qian, H., and Klinka, K. 1998. Plants of British Columbia. Scientific and common names of vascular plants, bryophytes, and lichens. University of British Columbia Press, Vancouver, B.C.
- Reich, P., Tjoelker, M., Walters, M., Vanderklein, D., and Buschena, C. 1998. Close association of RGR, leaf and root morphology, seed mass and shade tolerance in seedlings of nine boreal tree species grown in high and low light. Funct. Ecol. 12: 327–338.
- SAS Institute Inc. 1996. The SAS system for windows, version 6.12. SAS Institute Inc., Cary, N.C.
- Shugart, H.H. 1984. A theory of forest dynamics: the ecological implications of forest succession models. Springer-Verlag, New York.
- Silver, W., and Vogt, K. 1993. Fine root dynamics following single and multiple disturbances in a subtropical wet forest ecosystem. J. Ecol. 81: 729–738.
- Spurr, S., and Barnes, B. 1980. Forest ecology. 3rd ed. John Wiley & Sons, New York.
- Tilman, D. 1988. Dynamics and structure of plant communities. Princeton University Press, Princeton, N.J.
- Vitousek, P., and Melillo, J. 1979. Nitrate losses from disturbed forests: patterns and mechanisms. For. Sci. 25: 605–619.
- Vitousek, P., Gosz, J., Grier, C., Melillo, J., Reiners, W., and Todd, R. 1979. Nitrate losses from disturbed ecosystems. Science (Washington, D.C.), 204: 469–474.
- Walters, M., and Reich, P. 1996. Are shade tolerance, survival, and growth linked? Low light and nitrogen effects on hardwood seedlings. Ecology, 77: 841–853.
- Walters, M., and Reich, P. 1997. Growth of *Acer saccharum* seedlings in deeply shaded understories of northern Wisconsin: effects of nitrogen and water availability. Can. J. For. Res. 27: 237–247.
- Walters, M., and Reich, P. 2000. Seed size, nitrogen supply, and growth rate affect tree seedling survival in deep shade. Ecology, 81: 1887–1901.
- Walters, M., Kruger, E., and Reich, P. 1993. Growth, biomass distribution and CO₂ exchange of northern hardwood seedlings in high and low light: relationships with successional status and shade tolerance. Oecologia, **94**: 7–16.
- Wang, G., Qian, H., and Klinka, K. 1994. Growth of *Thuja plicata* seedlings along a light gradient. Can. J. Bot. **72**: 1749–1757.
- Weger, H., Silim, S., and Guy, R. 1993. Photosynthetic acclimation to low temperature by western red cedar seedlings. Plant Cell Environ. 16: 711–717.
- Whittaker, R.H. 1970. The biochemical ecology of higher plants. *In* Chemical ecology. *Edited by* E. Sondheimer and J. Simeone. Academic Press, Inc., New York. pp. 43–70.
- Wright, E.F., Coates, K.D., Canham, C.D., and Bartemucci, P. 1998a. Species variability in growth response to light across climatic regions in northwestern British Columbia. Can. J. For. Res. 28: 871–886.
- Wright, E.F., Coates, K.D., and Bartemucci, P. 1998b. Regeneration from seed of six tree species in the interior cedar-hemlock forests of British Columbia as affected by substrate and canopy gap position. Can. J. For. Res. 28: 1352–1364.